
2022-23 Texas Academic Performance Report (TAPR)

District Name: HURST-EULESS-BEDFORD ISD

Campus Name: CENTRAL J H

Campus Number: 220916041



Texas Education Agency 2022-23 STAAR Performance (TAPR) CENTRAL J H (220916041) - HURST-EULESS-BEDFORD ISD - TARRANT COUNTY

			0		(======================================	,		ESS-BEDF		.,							
	School Year	State	District	Campus	African American	Hispanic	White	American Indian	Asian	Pacific Islander	Two or More Races	Special Ed (Current)	Special Ed (Former)	Continu- ously Enrolled	Non- Continu- ously Enrolled	Econ Disadv	EB EL (Current & Monitored)
At Approaches Grade Level tate																	

Texas Education Agency 2022-23 STAAR Performance (TAPR) CENTRAL J H (220916041) - HURST-EULESS-BEDFORD ISD - TARRANT COUNTY

Texas Education Agency 2022-23 STAAR Performance (TAPR) CENTRAL J H (220916041) - HURST-EULESS-BEDFORD ISD - TARRANT COUNTY

											T					
											Two or	Special	Special			
	School				African			American		Pacific	More	Ed	Ed			
	Year	State	District	Campus	American	Hispanic	White	Indian	Asian	Islander	Races	(Current)	(Former)			

Texas Education Agency 2022-23 Progress (TAPR) CENTRAL J H (220916041) - HURST-EULESS-BEDFORD ISD - TARRANT COUNTY


Scho				African			American			Two or More			
Yea	ır Sta	te District	Campus	American	Hispanic	White	Indian	Asian	Islander	Races	Campus		

Texas Education Agency 2022-23 Bilingual Education/English as a Second Language (Current EB Students/EL) (TAPR) CENTRAL J H (220916041) - HURST-EULESS-BEDFORD ISD - TARRANT COUNTY

School Year State I	District Campus	Total Bilingual Education	BE-Trans Early				

Texas Education Agency 2022-23 Bilingual Education/English as a Second Language (Current EB Students/EL) (TAPR) CENTRAL J H (220916041) - HURST-EULESS-BEDFORD ISD - TARRANT COUNTY

				Total Bilingual					
School				Bilingual					
Year	State	District	Campus	Education					



Texas Education Agency 2022-23 Attendance, Graduation, and Dropout Rates (TAPR) CENTRAL J H (220916041) - HURST-EULESS-BEDFORD ISD - TARRANT COUNTY

State	District	Campus	African American	Hispanic	White	American Indian	Asian	Pacific Islander		

Texas Education Agency 2022-23 Graduation Profile (TAPR) CENTRAL J H (220916041) - HURST-EULESS-BEDFORD ISD - TARRANT COUNTY

	Campus Count	Campus Percent	District Count	State Count
Graduates€(2021-22 Annual Gradu	uates)			

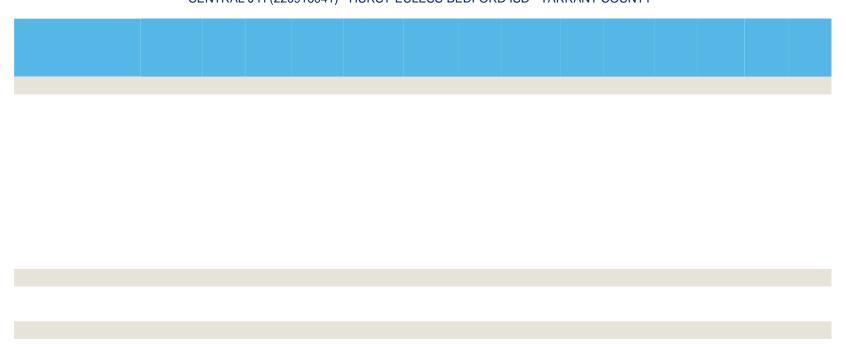
Texas Education Agency 2022-23 College, Career, and Military Readiness (CCMR) (TAPR) CENTRAL J H (220916041) - HURST-EULESS-BEDFORD ISD - TARRANT COUNTY

There is no data for this campus.

Texas Education Agency 2022-23 CCMR-Related Indicators (TAPR) CENTRAL J H (220916041) - HURST-EULESS-BEDFORD ISD - TARRANT COUNTY

There is no data for this campus.

Texas Education Agency 2022-23 Other Postsecondary Indicators (TAPR) CENTRAL J H (220916041) - HURST-EULESS-BEDFORD ISD - TARRANT COUNTY



Texas Education Agency 2022-23 Student Information (TAPR) CENTRAL J H (220916041) - HURST-EULESS-BEDFORD ISD - TARRANT COUNTY

	Membership			Enrollment				
	Campus		Campus					
Student Information								

Texas Education Agency 2022-23 Staff Information (TAPR) CENTRAL J H (220916041) - HURST-EULESS-BEDFORD ISD - TARRANT COUNTY

	Campus				
Staff Information	Count/Average	Percent	District	State	
Number of Students per Teacher	14.8	n/a	15.8	14.8	

Staff Information	Campus	District	State			
Experience of Campus Leadership:						
Average Years Experience of Principals	6.0	7.1	6.1			
Average Years Experience of Principals with District	6.0	6.7	5.3			
Average Years Experience of Assistant Principals	8.5	5.9	5.2			
Average Years Experience of Assistant Principals with District	5.5	4.9	4.4			
Average Years Experience of Teachers:	9.8	12.1	11.0			
Average Years Experience of Teachers with District:	5.4	7.2	6.9			
Average Teacher Salary by Years of Experience (regular duties only):						

Texas Education Agency 2022-23 Staff Information (TAPR) CENTRAL J H (220916041) - HURST-EULESS-BEDFORD ISD - TARRANT COUNTY

- Indicates there is no data for the item.
- * Indicates results are masked due to small numbers.
- ** When only one student disability or assessment group is masked, then the second smallest student disability or assessment group is masked regardless of size.

 n/a Indicates data reporting is not applicable for this group.
- ? Indicates that the data for this item were statistically improbable or were reported outside a reasonable range.

Link to: PEIMS Financial Standard Reports 2021-22 Financial Actual Report

(To open link in a new window, press the "Ctrl" key and click on the link.)